Vol. 8 September 2007

Legal & Enforcement

Insolvency Services

Banking & Fiduciary

Investment Business

Insurance

ROCA

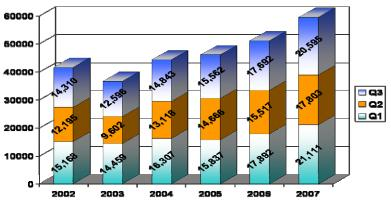
## Introduction

Welcome to the BVI Financial Services Commission 3rd Quarter Statistical Bulletin for 2007. The British Virgin Islands Financial Services Commission (FSC) strives to keep the industry and general public informed about how we are serving you. The FSC's Statistical Bulletin is just one mechanism by which the FSC communicates the progress that has been made within several different sectors of our industry. We believe that having useful and accurate information about the services we provide is of utmost importance. We hope this bulletin helps you with your business endeavours and informs you about the progress we are making.

# **Registry of Corporate Affairs**



Cumulative as at 30 September 2007			
BVI Business Companies	823,502		
Local Companies	10,666		
Limited Partnerships 512			



\* Company incorporations prior to 2006 include IBCs and local companies.



#### About the Commission

The Financial Services Commission Act, 2001 which came into force on 1 January, 2002, established the Financial Services Commission.

The Commission is an autonomous regulatory authority responsible for the regulation, supervision and inspection of all financial services in and from within the British Virgin Islands.

### Hours of Operation

8:30 a.m. to 4:30 p.m. Monday through Friday

#### Enquiries

Telephone (284) 494-4190 Fax (284) 494-5016 E-mail us at enquiries@bvifsc.vg or visit us on the web at www.bvifsc.vg

# **Banking & Fiduciary Services**

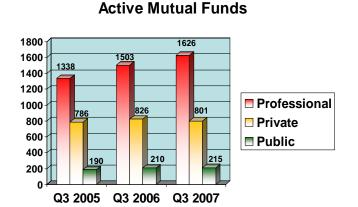
Banking and Fiduciary Services Division Statistics				
	Qtr 3 2007	Qtr 2 2007	Qtr 3 2006	Cumulative* as at 30 September 2007
General Banking	0	0	0	6
Restricted Class I Banking	0	0	0	3
Class I Trust (includes General Trust Licences)	1	1	1	98
Class II Trust	0	0	=	2
Class III Trust	0	1	-	3
Restricted Class II Trust (includes Restricted Trust Licences)	1	3	1	107
Restricted Class III Trust	0	0	-	0
Company Management	3	0	0	21
Authorised Custodian	0	2	0	7
Registered Agents	2		-	114

<sup>\*</sup> These figures reflect new licences granted and licences: renewed, surrendered and not-renewed.

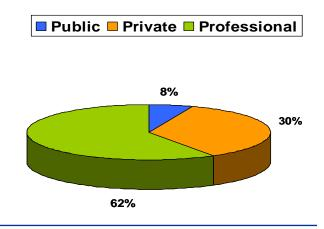
## **Investment Business**

Investment Business Division Statistics				
	Qtr 3 2007	Qtr 2 2007	Qtr 3 2006	Cumulative* as at 30 September 2007
Managers	26	13	18	462
Administrators	0	0	0	36
Managers/ Administrators	0	0	0	47
Professional	83	81	63	1626
Private	11	26	22	801
Public	6	2	10	215

<sup>\*</sup> These figures represent active entities.



# **Active Mutual Funds**



# Legal/ Enforcement and International Cooperation

Legal and Enforcement Division Statistics			
	Quarter 3 2007	Quarter 2 2007	Quarter 1 2007
International Co-operation Matters			
Formal Requests*	14	21	6
Informal Requests**	6	3	5
Enforcement Matters	0	0	2
Advisory Warnings	0	1	0

 $<sup>*\</sup> requires\ the\ disclosure\ of\ non-public\ information$ 

### Insurance

Insurance Division Statistics				
	Qtr 3 2007	Qtr 2 2007	Qtr 1 2007	
Captive Insurers	3	0	3	
Domestic Insurers	0 0		0	
Insurance Managers	0	0	0	

<sup>\*\*</sup> requires the disclosure of public information